New Polling Place at Bard College: Visual Evidence



Speakers

- Adrian Costa, Election@Bard and Speaker for the Student Body
- Sadia Saba, Election@Bard
- Sarah deVeer ('17), Bard Center for Civic Engagement
- Jonathan Becker, Executive Vice President and Director Center for Civic Engagement

The Polling Site: St. John's, Barrytown








The Polling Site: Bard College MPR





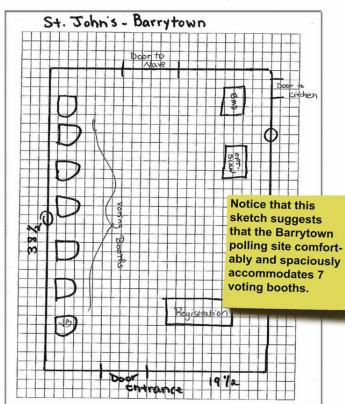
The Layout: Barrytown vs. Bard College MPR

From State Survey...

...To Election Day Reality

Barrytown during Election Day 2012

This state-mandated survey was completed in 2010.



Length

space

is 38.5'

of

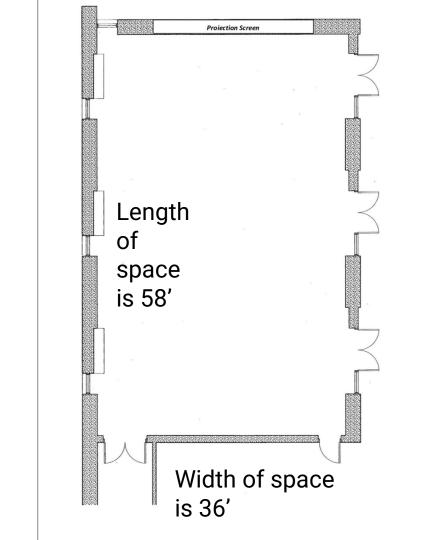
Width of space is 19.5'

Taken two years after the Spatial Requirement Survey, these images show the inconsistencies between the Survey and actual site set-up. Even during a presidential election year, when facilities are better organized in anticipation of large voter turnouts, conditions were unsatisfactory at Barrytown.

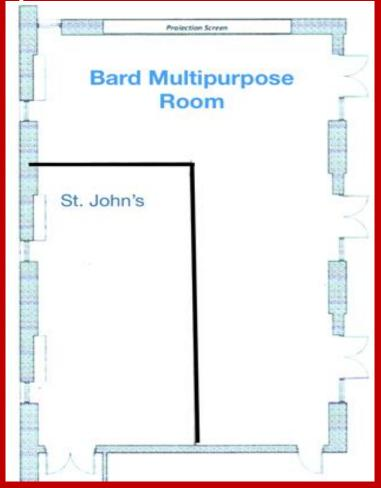
Obtained from a 2012 Bard Free Press video of a confrontation regarding voters purged from the rolls.



As indicated by the patterned arrows, the 4 grey ballot privacy booths are spaced closely together due to a lack of available floor space at the site. This configuration leaves little room for voters using mobility aids.



Bard Multipurpose Room vs. St. John's, Barrytown



Waiting to Vote: St. John's, Barrytown







Waiting to Vote: Bard College MPR



The Road to Vote: St. John's





Bus Stop



Voting, Democray and Youth

Voters in Last Federal Flection

VOCC	of the Last I Cacial Licetion
Country	% Voting Ago Donulation

Country % Voting Age Population

Belgium 87.21%

Sweden

Germany

France

UK

US

69.11%

67.94%

82.61%

63.25%

55.70%

Turnout by Age

